<u>Antimicrobial/Medication</u> <u>Stewardship and Prevention of</u> <u>*C. difficile* Infection</u>

Dan Ricciuto, MD, FRCP(C)

Infectious Diseases Specialist

Physician Lead, Infection Prevention and Control and Antimicrobial Stewardship

Lakeridge Health



Disclosures

- Occasional speaking honoraria
- Some slides are repeated from previous presentations...
 - (And so I apologize for recycling jokes...)



Objectives

- Understand rationale for ASP
- Review evidence for ASP in CDI prevention
- Review other medications that should be used prudently
- Understand ways YOU can be an antimicrobial steward



Antimicrobial Stewardship: Definition

"Coordinated interventions designed to improve and measure the appropriate use of antimicrobial agents by promoting the selection of the optimal antimicrobial drug regimen including dosing, duration of therapy, and route of administration."

> Policy Statement on Antimicrobial Stewardship by SHEA, IDSA, PIDS. ICHE 2012; 33: 322-327



Antimicrobial Stewardship: Bottom Line

- Right drug
- Right dose
- Right time
- Right duration
-only when needed



Why Do We Need Antimicrobial Stewardship?



MOXIFLORACION IS CALLED A WONDER DRUG " BECAUSE ANY TIME THE DOCTOR WONDERS WHAT YOU'VE GOT, THAT'S WHAT YOU GET. "



Evolution of Antimicrobial Prescriptions

- 2000 B.C.
 - "Here, eat this root."
- 1000 A.D.
 - "This is not healthy. Here, say this prayer."
- 1850 A.D
 - "That prayer is superstition. Drink this potion."
- 1940 A.D
 - "That potion is poison. Here, take this penicillin. It is a miracle drug."
- 1985 A.D.
 - "Penicillin is worthless. Here, take this new, bigger, better antibiotic."
- 2012 A.D
 - "Those antibiotics don't work anymore. Here, eat this root."

Neil Fishman. SHEA Fellows' Course 2011.



Antibiotic Utilization

- 30-50% of all hospitalized patients receive antibiotics
 - 70% of all ICU patients
- 30-50% of antimicrobial use is either unnecessary or inappropriate

Reimann, D'Ambola. JAMA 1968. Hecker MT et al. Arch Int Med. 2003; 163:972-978.



Antibiotic Utilization

• Overuse of antibiotics...

Increases adverse drug events

- 5% of hospitalized patients who receive antibiotics experience an adverse event
- Causes emergence of resistant bacteria
- Contributes to rising cost of care
- Resistant bacteria result in increase morbidity and mortality

Hoffman, et al. Am J Health Syst Pharm 2007;64:258-314. Hidron et al Infect Control Hosp Epidemiol 2008;996-1011.





COMMITTED TO IMPROVING THE STATE OF THE WORLD

Insight Report

Global Risks 2013 Eighth Edition

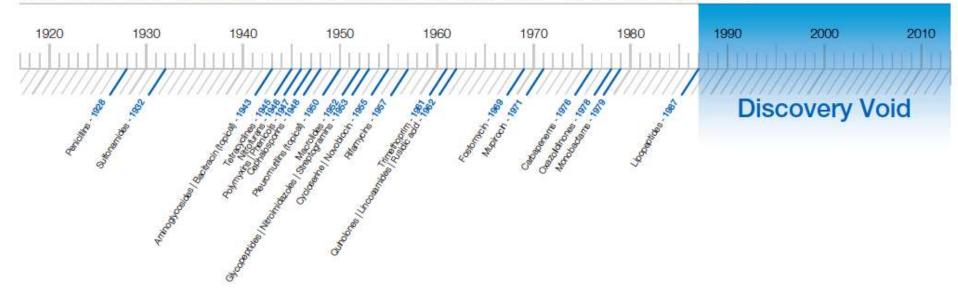
The Dangers of Hubris on Human Health

The Dangers of Hubris on Human Health

"While viruses may capture more headlines, arguably the greatest risk of hubris to human health comes in the form of antibiotic-resistant bacteria. We live in a bacterial world where we will never be able to stay ahead of the mutation curve. A test of our resilience is how far behind the curve we allow ourselves to fall. "

Dramatic Drop in Development and Approval of Antimicrobial Agents

The discovery dates of distinct classes of antibiotics. No new classes have been discovered since 1987.





The Human Microbiome





Antimicrobial Stewardship: Bigger Picture



ACCREDITATION CANADA AGRÉMENT CANADA

Driving Quality Health Services Force motrice de la qualité des services de santé



An Overview of Accreditation Canada's Antimicrobial Stewardship ROP



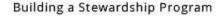
Antimicrobial Stewardship: Bigger Picture



Antimicrobial Stewardship Program (ASP)

PHO, in partnership with the Ontario Hospital Association, is developing an antimicrobial stewardship program (ASP) in Ontario. As of January 2013, all acute care hospitals undergoing accreditation must have an ASP in place in accordance with Accreditation Canada's Required Organizational Practices. There are any number of ways to initiate and sustain a stewardship program. How will you build your program? Share your story.

For more information email: asp@oahpp.ca.





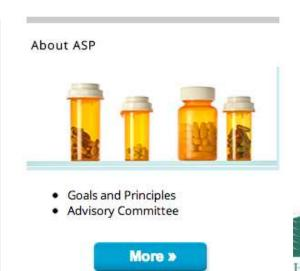
- Initiating and sustaining an ASP
- Metrics and Evaluation





Hospitals share their ASP stories

More »



Now the good stuff: *C. difficile*





C. difficile

- Antibiotic exposure is the single most important risk factor for the development of *C. difficile* infection
- ~85% of patients with CDI have antibiotic exposure in the 28 days before infection
- Crude CDI LOS 34 days vs. 8 days no CDI
 HA-CDI increases median LOS ~6 days



Vanessa Stevens,1,3,4 Ghinwa Dumyati,2 Lynn S. Fine,2 Susan G. Fisher,3 and Edwin van Wijngaarden3

- Retrospective cohort study
- 10,154 hospitalizations; 241 cases of CDI
- Dose-dependent increases in risk of CDI with cumulative antibiotic exposure
- Highest risk antibiotics: FQs, clinda, B-lac/BLI



Vanessa Stevens,1,3,4 Ghinwa Dumyati,2 Lynn S. Fine,2 Susan G. Fisher,3 and Edwin van Wijngaarden3

Defined daily doses (HR vs. DDD <3)

DDD	Crude HR	Adjust HR
3-7.79		
7.8-21	3*	3*
>21	5*	5*



Vanessa Stevens,1,3,4 Ghinwa Dumyati,2 Lynn S. Fine,2 Susan G. Fisher,3 and Edwin van Wijngaarden3

• Antibiotic days (HR vs. days <4)

Abx days	Crude HR	Adjust HR
4-7	I.5	1.5
8-18	3*	3*
> 8	۱0*	8*




Vanessa Stevens,1,3,4 Ghinwa Dumyati,2 Lynn S. Fine,2 Susan G. Fisher,3 and Edwin van Wijngaarden3

• Number of antibiotics (HR vs. 1 antibiotic)

# Abx	Crude HR	Adjust HR
2	3*	3*
3-4	4*	3*
>5	I 2*	۱0*



What about other medications?





"We found a bunch of these clogging your arteries. They're cholesterol pills."



Acid Suppression and CDI Risk

"The hippies knew... acid is good, man."

- Dr. Mark Crislip (edgydoc.com)

DEC

SELECTIVE PRESSURE.me ASP WEBAPP DISCLAIMER ABOUT US TOM DOMMEN DAN RICCIUTO CONTACT US

Proton Pump Inhibitor (PPI) Use and Clostridium difficile



Host and Pathogen Factors for Clostridium difficile Infection and Colonization

N ENGLJ MED 365;18 NEJM.ORG NOVEMBER 3, 2011

Vivian G. Loo, M.D., Anne-Marie Bourgault, M.D., Louise Poirier, M.D., François Lamothe, M.D., Sophie Michaud, M.D., M.P.H., Nathalie Turgeon, M.D., Baldwin Toye, M.D., Axelle Beaudoin, M.Sc., Eric H. Frost, Ph.D., Rodica Gilca, M.D., Ph.D., Paul Brassard, M.D., Nandini Dendukuri, Ph.D., Claire Béliveau, M.D., Matthew Oughton, M.D., Ivan Brukner, Ph.D., and Andre Dascal, M.D.

 Table 2. Odds Ratios for Health Care-Associated Clostridium difficile Infection and Colonization According to Various

 Patient and Pathogen Characteristics.*

Variable	Odds Ratio (95% CI)	
	Health Care–Associated Health Care–Associated C. difficile Infection C. difficile Colonization	
Antibiotic	5.25 (2.15–12.82) 1.04 (0.61–1.78)	
Chemotherapy	1.33 (0.49–3.65) => 2.37 (1.09–5.14)	
Proton-pump inhibitor	2.64 (1.71-4.09) 1.71 (1.15-2.53)	
H ₂ blocker	0.98 (0.55–1.73) => 2.14 (1.24–3.70)	
Glucocorticoid	0.97 (0.48-1.97) 1.33 (0.72-2.45)	
NSAID	0.85 (0.55–1.30) 1.21 (0.79–1.84)	

Proton Pump Inhibitors and Risk for Recurrent Clostridium difficile Infection Arch Intern Med. 2010;170(9):772-778

Amy Linsky, MD; Kalpana Gupta, MD, MPH; Elizabeth V. Lawler, DSc; Jennifer R. Fonda, MA; John A. Hermos, MD

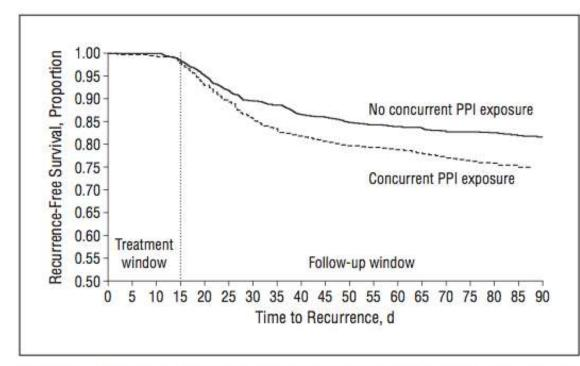


Figure 2. Recurrence-free survival in those exposed vs unexposed to proton pump inhibitors (PPIs) during treatment for incident *Clostridium difficile* infection. Time to recurrence started from the incident toxin finding or the start of antibiotic treatment (\leq 3 days after the diagnosis).

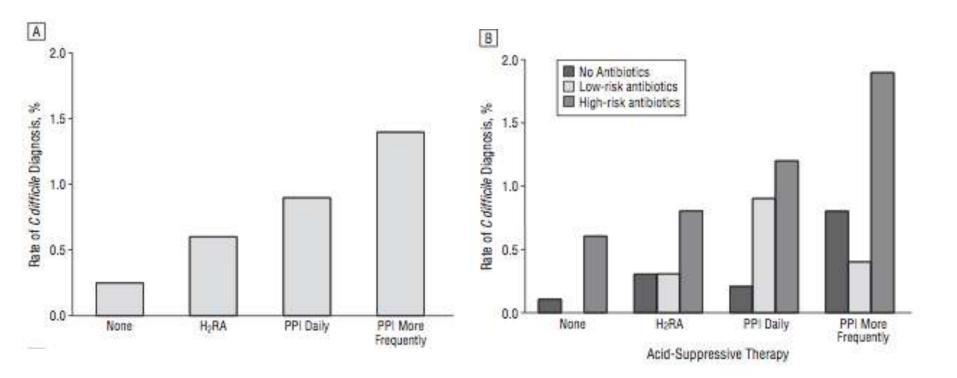
 PPI use associated with a 42% increased risk of recurrence



Iatrogenic Gastric Acid Suppression and the Risk of Nosocomial *Clostridium difficile* Infection

Michael D. Howell, MD, MPH; Victor Novack, MD, PhD; Philip Grgurich, PharmD; Diane Soulliard, PharmD; Lena Novack, PhD; Michael Pencina, PhD; Daniel Talmor, MD, MPH

Arch Intern Med. 2010;170(9):784-790





RESEARCH ARTICLE

Depression, antidepressant medications, and risk of *Clostridium difficile* infection

Mary A M Rogers^{1*}, M Todd Greene¹, Vincent B Young¹, Sanjay Saint^{1,2}, Kenneth M Langa^{1,2}, John Y Kao¹ and David M Aronoff¹

- Study 1: Population based study of older adults in US.
- Study 2: Case-control study of hospitalized adults testing positive for CDI
- Depression increases odds of CDI
- Fluoxetine and mirtazapine associated with increased risk of CDI



The effects of statins on the clinical outcomes of *Clostridium difficile* infection in hospitalised patients


S. W. Park*, A. R. Choi*, H. J. Lee*, H. Chung*, J. C. Park*, S. K. Shin*, S. K. Lee*, Y. C. Lee*, J. E. Kim[†] & H. Lee*

- Overall response to metronidazole 91.9%
- Successful treatment associated with:
 - Absence of PPIs (OR 0.69)
 - Exposure to statins (OR 1.45)
- Recurrence associated with:
 - No statin exposure (3% vs. 7.3%)



Aliment Pharmacol Ther 2013; 38: 619-627

Do Antimicrobial Stewardship Programs Make a Difference?



LAKERIDGE HEALTH

Evidence for ASP in CDI Prevention

- Change in fluoroquinolones associated with decreased CDI (Gaynes et al. CID 2004; Kellen et al. ICHE 2009)
- Overall decrease in antibiotic use associated with decreased CDI (Valiquette et al. CID 2007; Nuila et al. ICHE 2008)
- Decreased use of broad-spectrum cephalosporins associated with decreased CDI (McNulty et al. JAC 1997; Khan et al. J Hosp Infect 2003; Thomas et al. CID 2005)
- Reduced use of clindamycin associated with decreased CDI (Brown et al. ICHE 1990; Pear et al. Ann Int Med 1994; Climo et al. Ann Int Med 1998)

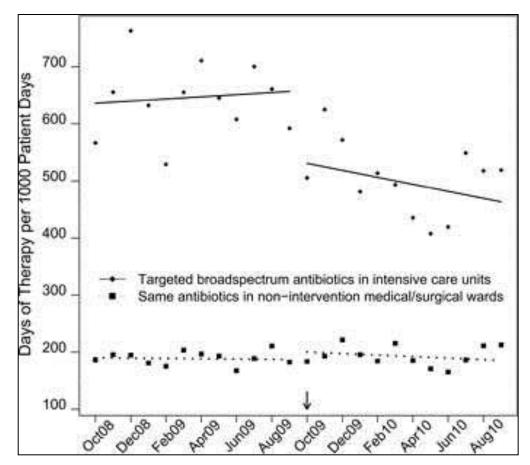


Study, year, study	Location	Type of ASP Introduced	Outcomes
Elligsen 2012 Interrupted Time Series Analysis	University teaching hospital, Toronto, ON	Audit and feedback in Critical Care Units from: -3 rd gen cephalosporins -β-lactam/β-lactamase inhibitors -Carbapenems -Fluoroquinolones -Vancomycin	-Days of therapy -AROs - <i>C. difficile</i> -Length of stay -ICU mortality

Elligsen M, et al. Audit and feedback to reduce broad-spectrum antibiotic use among Intensive Care Unit Patients: A controlled interrupted time series analysis. ICHE 2012 33: 354-361



Monthly use of broad-spectrum antibiotics in critical care patients and control medical and surgical ward patients



Elligsen M, et al. Audit and feedback to reduce broad-spectrum antibiotic use among Intensive Care Unit Patients: A controlled interrupted time series analysis. ICHE 2012 33: 354-361



- Nosocomial C. difficile decreased 31%
 - 16 cases pre-intervention to 11 cases postintervention
- Non-intervention (non-ICU) wards had a 33% increase in cases
 - 87 cases to 116 cases during the same time periods



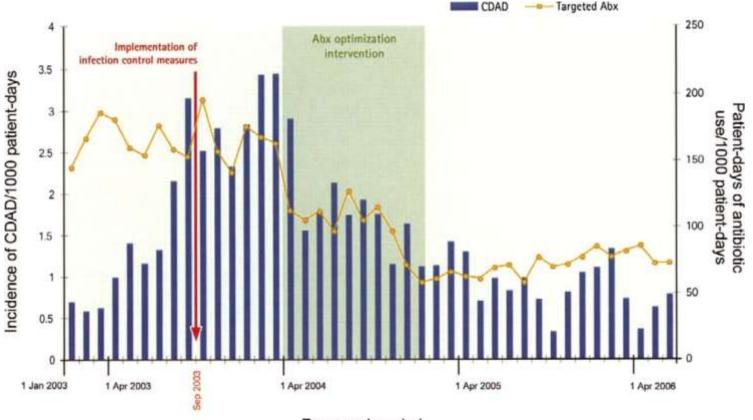
Study, year, design	Location	Type of ASP Introduced	Outcomes
Valiquette et al 2007 Before/after Study	Secondary/ tertiary care hospital, Quebec, Canada	Audit and feedback: -2 nd gen cephalosporins -3 rd gen cephalosporins -ciprofloxacin -clindamycin -macrolides	-Total antimicrobial use -Targeted antimicrobial use <i>-C. difficile</i> rates

Valiquette et al. Impact of a reduction in use of high-risk antibiotics on the course of an epidemic NAP1/027 strain. CID 2007; 45: S112-S121



Ohl C, et al. Antimicrobial stewardship programs in community hospitals:. CID 2011; 53 (suppl 1): S23-S28

Targeted antibiotic consumption and nosocomial *C. difficile* incidence per 1000 patient-days of hospitalization



Four-week period

Valiquette et al. Impact of a reduction in use of high-risk antibiotics on the course of an epidemic NAP1/027 strain. CID 2007; 45: S112-S121



Study, year, design	Location	Type of ASP Introduced	Outcomes
Schabas et al.	Small Community Hospital, Campbellford	Restriction of fluoroquinolone use	<i>Clostridium difficile</i> infection

Schabas et al Can J Infect Dis Med Microbiol 23(2): Summer 2012



ASP: Evidence

- Restriction and prior authorization of FQs
- 71% of CDI cases had prior FQ exposure
- Pre-implementation: 55 cases in 15 months
- After implementation: 1 case in 24 months

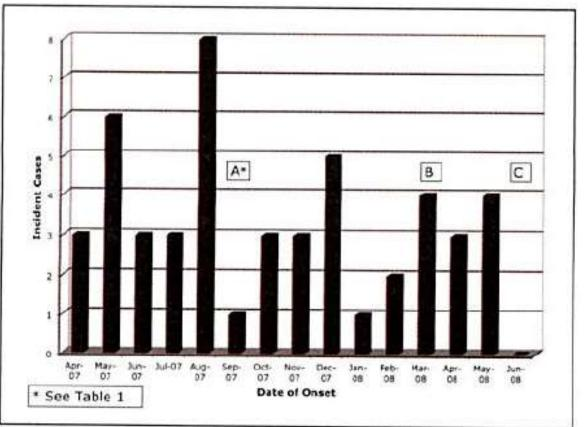


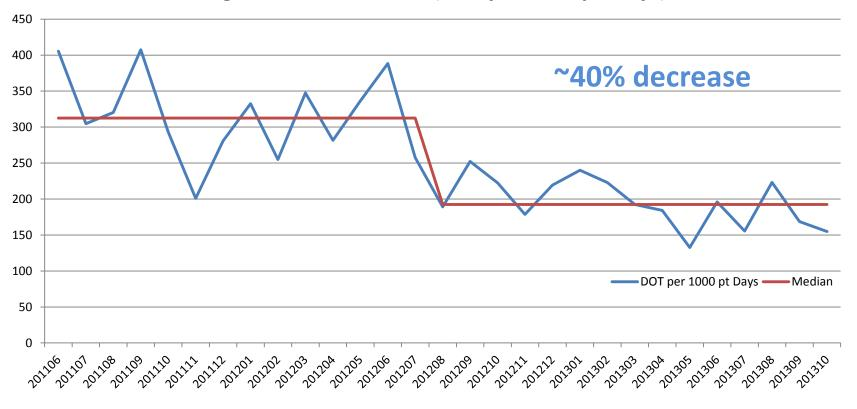
Figure 1) Clostridium difficile-associated diarrhea outbreak at Campbellford Memorial Hospital (Trent Hills, Ontario) April 2007 to May 2008



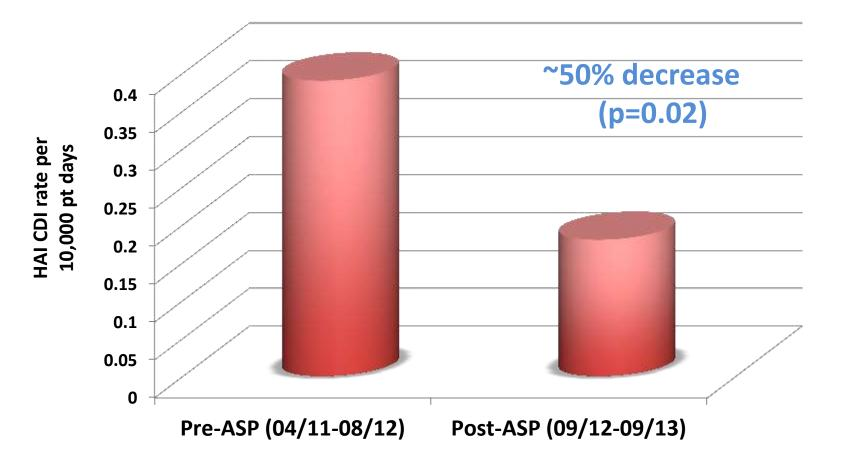




OG5 & OC7 Targeted Anti-Infectives (DOT per 1000 pt. days)

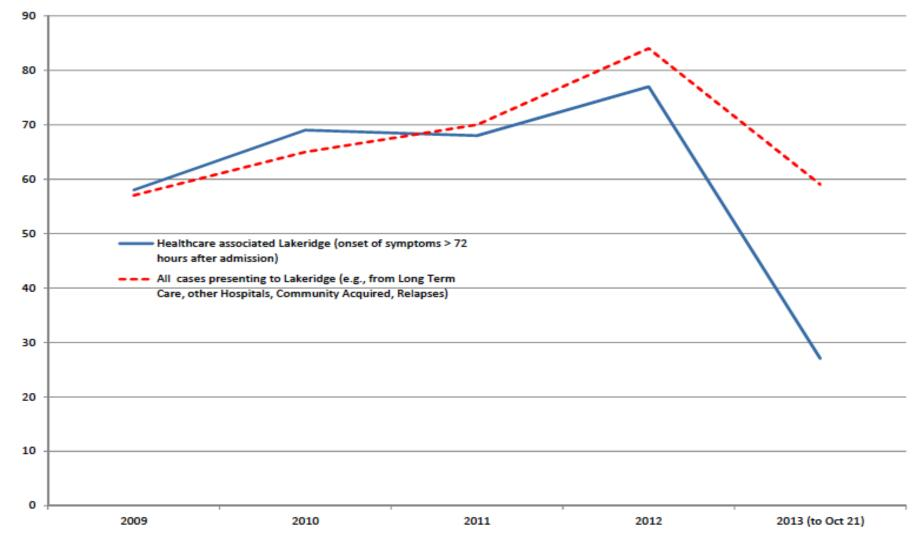








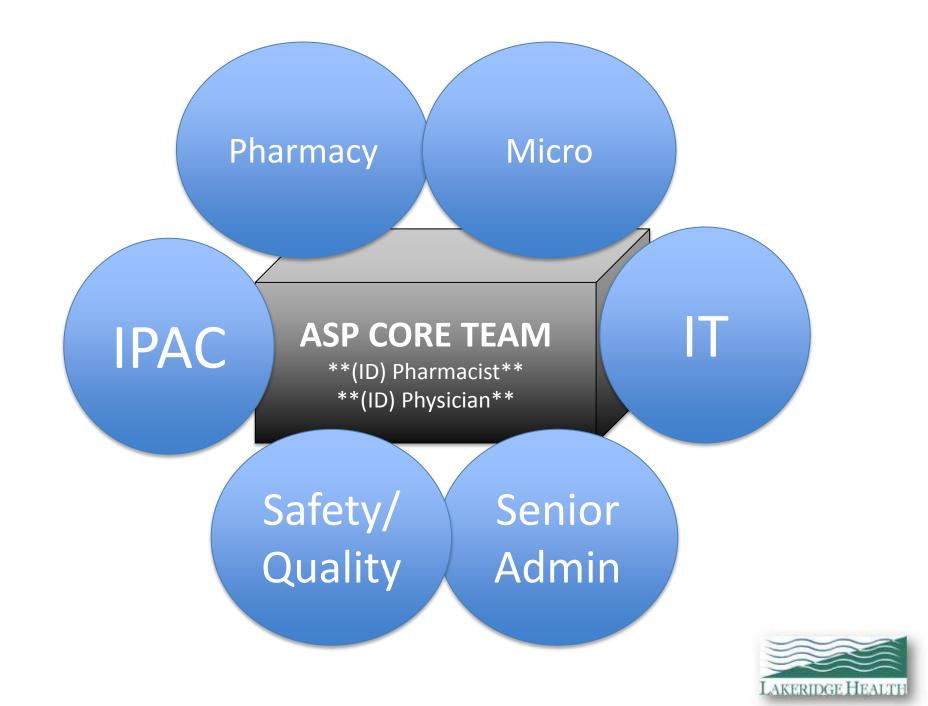
C difficile: confirmed cases 2009 - 2013 (Oct 21) Lakeridge Health and Community



What Constitutes an Antimicrobial Stewardship Program?







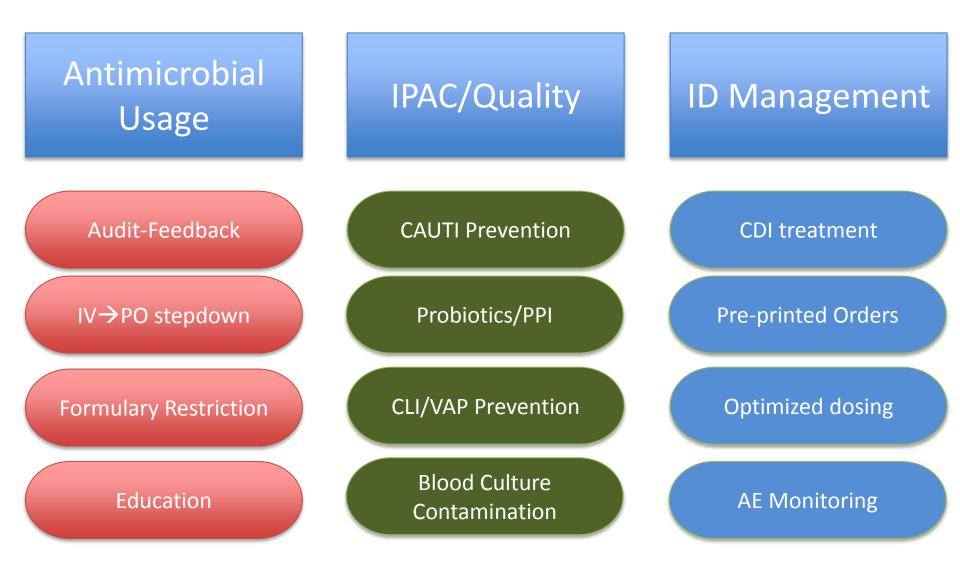
ASP Goals

- Improve individual patient outcomes
 - Best treatment for their infection
 - Decrease HAI w/ ARO (especially C. diff)
 - Minimize adverse drug reactions
- Improve "local" antibiotic resistance profile
- Do the above in a cost effective way





LH ASP Activities



Specific ASP Strategies

- Prospective audit and feedback
 - Streamlining/de-escalation of therapy
 - Dose optimization
 - Minimum effective duration
 - Drug allergy/interaction review
 - Targets:
 - Specific drugs
 - Duration
 - Bug/drug mismatch

- Education/discussion/raise awareness

IDSA/SHEA Guidelines for Development of an Institutional Program to Enhance Antimicrobial Stewardship. CID 2007; 44: 159-177



Prospective Audit-Feedback



ANNALS OF MEDICINE

SLOW IDEAS

Some innovations spread fast. How do you speed the ones that don't?

BY ATUL GAWANDE

JULY 29, 2013



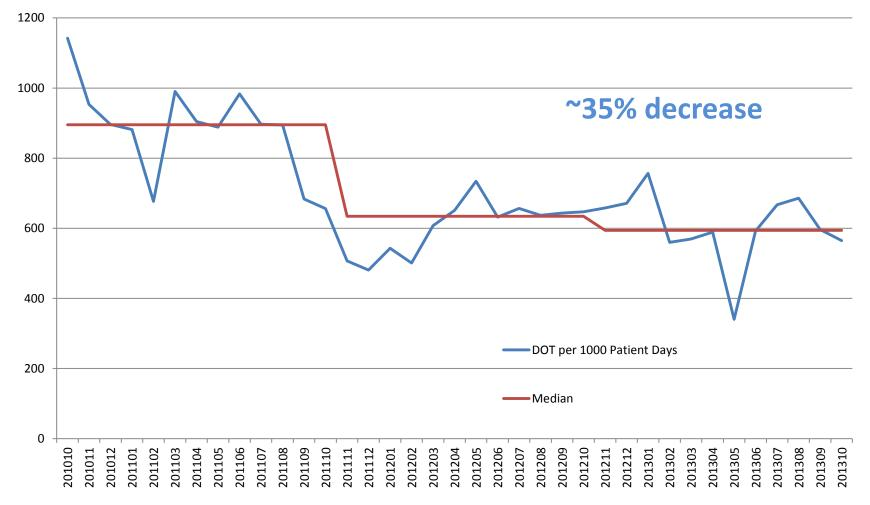
LH ASP

- Daily audit-feedback: Critical Care
 Since November 1, 2011
- Weekly audit-feedback: LH-Whitby Rehab
 March 1, 2012
- Daily audit-feedback: Medicine wards (OG5, OC7)
 Since August 27, 2012
- Daily audit-feedback: Medicine wards (0G9, 0C6)
 - Since September 1, 2013

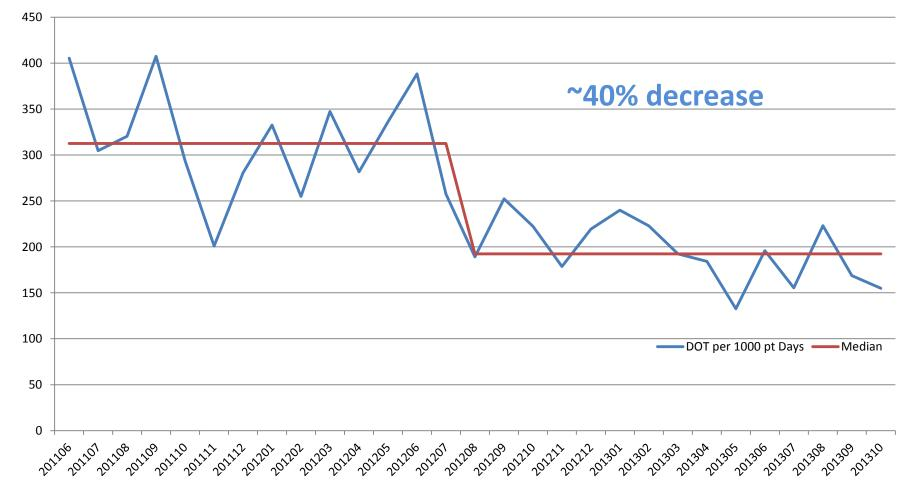


CrCU Targeted Antibiotics

CRITCARE Targeted Antimicrobials (DOT per 1000 pt days)

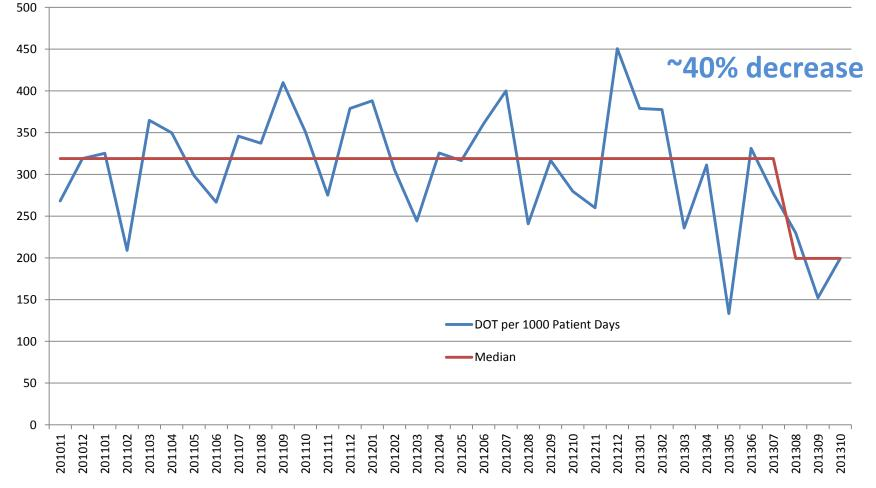


OG5 & OC7 Targeted Antimicrobials (DOT per 1000 pt. days)



OC6 Targeted Antibiotics

OC6 Targeted Antimicrobials (DOT per 1000 pt. days)



How to Be an Antibiotic Steward...



"Be sure to keep taking the medication until it's all finished – even if you begin to look better."



Lesson 1: Don't Do Something; Just Sit There

HARD CASES | JUNE 10, 2013, 4:51 PM | ₽ 103 Comments Ehe New Hork Eimes Don't Do Something; Just Sit There

By ABIGAIL ZUGER, M.D.

"The art of doing nothing is learning to help by not doing or advising," he wrote. "The evaluation is the treatment."

Our Obsession with Dental Antibiotic Prophylaxis and an E-mail from Mom

Paul Sax • March 30th, 2012 Categories: Health Care. Patient Care

It's broadly misconceived by dentists and orthopedists alike that the risk of antibiotics is lower than the risk of "seeding" an artificial joint or plate by the dental work.

Clearly wrong.

But that doesn't stop them. And it's because surgeons are much more worried about passive errors (not doing something) than they are about harming someone with an active error (medication side effect).

They're surgeons, after all. Maddening.

Paul



Paul E. Sax, MD

Effects of Clinical Pathways for Common Outpatient Infections on Antibiotic Prescribing

Timothy C. Jenkins, MD,^{a,b,e,f} Amy Irwin, DNP, RN,^a Letoynia Coombs, EdD,^g Lauren DeAlleaume, MD,^{c,g} Stephen E. Ross, MD,^e Jeanne Rozwadowski, MD, MPH,^{c,e} Brian Webster, MD,^h L. Miriam Dickinson, PhD,^g Allison L. Sabel, MD, PhD, MPH,^{d,i} Thomas D. MacKenzie, MD, MSPH,^{c,d,e} David R. West, PhD,^{e,g} Connie S. Price, MD^{a,b,e,f} "Department of Medicine, ^bDivision of Infectious Diseases, ^cDepartment of Community Health Services, ^dDepartment of Patient Safety and Quality, Denver Health Medical Center, Denver, Colo; ^eDepartment of Medicine, ^fDivision of Infectious Diseases, ^sDepartment of Family Medicine, University of Colorado Denver, Aurora; ^hWilmington Health, Wilmington, NC; ⁱDepartment of Biostatistics and Informatics, Colorado School of Public Health, Aurora.

	Study Group			Control Group		
	Baseline Period $N = 15,114$	Intervention Period $N = 7897$	Ρ	Baseline Period N = 7650	Intervention Period $N = 4052$	P
Antibiotic prescribed for acute respiratory infection	6460 (42.7)	2991 (37.9)	<.0001	3045 (39.8)	1569 (38.7)	.25
Upper respiratory infection	1135 (21.6)	468 (15.6)		371 (12.8)	182 (14.2)	
Acute bronchitis	1773 (60.5)	737 (54.9)		625 (57.2)	289 (51.1)	
Pharyngitis	715 (29.9)	426 (31.5)		565 (40.6)	364 (37.3)	
Acute rhinosinusitis	2242 (66.5)	1060 (65.9)		999 (70.2)	524 (65.8)	
Acute otitis media	595 (50.6)	300 (51.2)		485 (57.5)	210 (48.5)	

LAKERIDGE HEALTH

The American Journal of Medicine, Vol 126, No 4, April 2013

Table 4

Antibiotic Prescriptions for Non-preumonia Acute Respiratory Infections*

Effects of Clinical Pathways for Common Outpatient Infections on Antibiotic Prescribing

Timothy C. Jenkins, MD,^{a,b,e,f} Amy Irwin, DNP, RN,^a Letoynia Coombs, EdD,^g Lauren DeAlleaume, MD,^{c,g} Stephen E. Ross, MD,^e Jeanne Rozwadowski, MD, MPH,^{c,e} Brian Webster, MD,^h L. Miriam Dickinson, PhD,^g Allison L. Sabel, MD, PhD, MPH,^{d,i} Thomas D. MacKenzie, MD, MSPH,^{c,d,e} David R. West, PhD,^{e,g} Connie S. Price, MD^{a,b,e,f} "Department of Medicine, ^bDivision of Infectious Diseases, ^cDepartment of Community Health Services, ^dDepartment of Patient Safety and

Quality, Denver Health Medical Center, Denver, Colo; "Department of Medicine, ^fDivision of Infectious Diseases, ⁸Department of Family Medicine, University of Colorado Denver, Aurora; ^hWilmington Health, Wilmington, NC; ¹Department of Biostatistics and Informatics, Colorado School of Public Health, Aurora.

	Study Group		Control Group			
	Baseline Period $N = 21,351$	Intervention Period $N = 11,619$	Ρ	Baseline Period $N = 10,017$	Intervention Period $N = 5403$	Р
Broad-spectrum antibiotic prescribed	5645 (26.4)	2630 (22.6)	<.0001	2004 (20.0)	1047 (19.4)	.35
Upper respiratory infection	771 (14.7)	272 (9.0)		216 (7.5)	116 (9.1)	
Acute bronchitis	1333 (45.5)	524 (39.1)		506 (46.3)	228 (40.3)	
Pharyngitis	337 (14.1)	153 (11.3)		150 (10.8)	96 (9.8)	
Acute rhinosinusitis	1429 (42.4)	646 (40.2)		506 (35.5)	274 (34.4)	
Acute otitis media	333 (28.3)	171 (29.2)		152 (18.0)	77 (17.8)	
Urinary tract infection	963 (29.2)	641 (32.7)		280 (24.3)	119 (19.2)	
Skin and soft tissue infection	283 (13.3)	143 (10.6)		101 (11.9)	70 (13.5)	
Pneumonia	196 (24.2)	80 (19.1)		93 (25.5)	67 (31.8)	

Table 5 Broad-Spectrum Antibiotic Prescriptions for All Clinical Pathway Conditions*



The American Journal of Medicine, Vol 126, No 4, April 2013

UTI/ASB

- **Do not send** urine samples unless patients have definite signs or symptoms of UTI
- Remove (or don't insert) the urinary catheter



Urinary Tract Infections

Does the Smell Really Tell? Urine odor may be misleading in detecting urinary tract infections in elderly nursing home residents.

Susan J. Midthun, MS, RN, Ruth Paur, MS, MT (ASCP), and Glenda Lindseth, PhD, RN, FADA



Catheter-Associated Urinary Tract Infection Is Rarely Symptomatic

A Prospective Study of 1497 Catheterized Patients

Paul A. Tambyah, MBBS; Dennis G. Maki, MD

Background: Catheter-associated urinary tract infection (CAUTI) is the most common nosocomial infection, accounting for more than 1 million cases each year in US hospitals and nursing homes. infection, and peripheral leukocytosis.

Results: There were 235 new cases of nosocomial CAUTI during the study period. More than 90% of the infected patients were asymptomatic; only 123 infections (52%)

al

і-П

i-

of

D-

Ob Set cath Des titat

"Only 1 of the 235 episodes of CAUTI (0.4%) ... Was associated with secondary bloodstream infection"

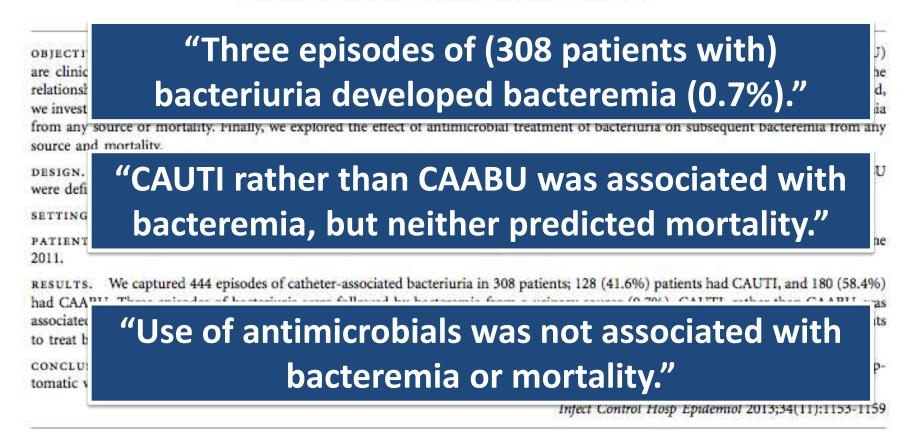
regarding symptoms. To more precisely define the role of CAUTI in patients' symptoms, a subset of 1034 patients, 89 of whom developed CAUTI with more than 10³ colony-forming units per milliliter, who did not have another potentially confounding site of infection besides the urinary tract, was analyzed.

Outcome Measures: Presence of fever, symptoms commonly associated with community-acquired urinary tract **Conclusions:** Whereas CAUTIs are a major reservoir of antibiotic-resistant organisms in the hospital, they are rarely symptomatic and infrequently cause bloodstream infection. Symptoms referable to the urinary tract, fever, or peripheral leukocytosis have little predictive value for the diagnosis of CAUTI.

Arch Intern Med. 2000;160:678-682

Bacteremia and Mortality with Urinary Catheter-Associated Bacteriuria

Quratulain F. Kizilbash, MD, MPH;^{1,2} Nancy J. Petersen, PhD;^{2,3,4} Guoqing J. Chen, MD, MPH, PhD;^{2,3,4} Aanand D. Naik, MD;^{2,3,5} Barbara W. Trautner, MD, PhD^{1,2,3}



UTI

- Do not treat asymptomatic bacteriuria
 - Except pregnancy, pre-TURP
 - Beware of blaming behavioural symptoms alone on cystitis
 - They probably had bacteriuria when feeling fine as well
- Negative urinalysis has high NLR
- Positive urinalysis has low PLR



Lesson 2: Minimize Harm

Community-associated *Clostridium difficile* infection and antibiotics: a meta-analysis

Abhishek Deshpande¹*†, Vinay Pasupuleti¹†, Priyaleela Thota¹, Chaitanya Pant², David D. K. Rolston³, Thomas J. Sferra⁴, Adrian V. Hernandez⁵ and Curtis J. Donskey^{1,6}

Antibiotic	OR of CDI			
clindamycin	20			
fluoroquinolones	6			
cephalosporins	5			
penicillins	3			
macrolides	3			
SMZ/TMP	2			
tetracyclines	1			

J Antimicrob Chemother doi:10.1093/jac/dkt129



Does Doxycycline Protect Against Development of *Clostridium difficile* Infection?

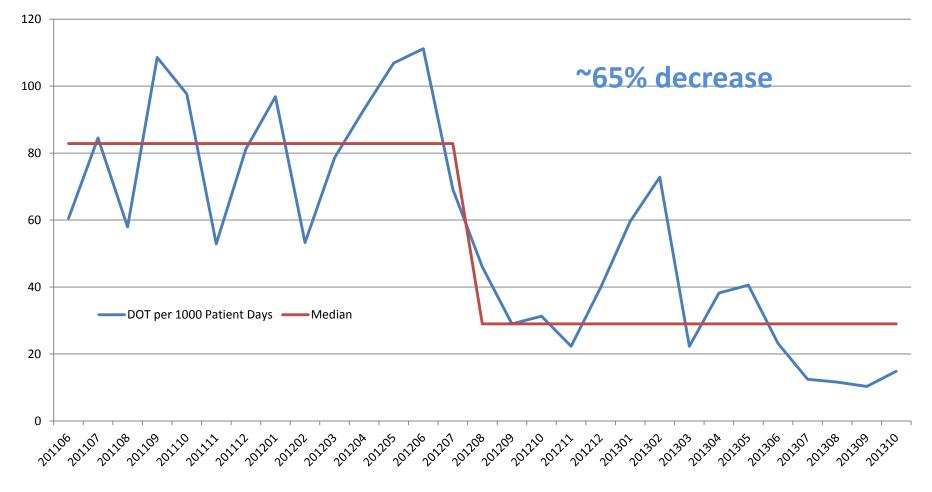
Sarah B. Doernberg,¹ Lisa G. Winston,¹ Daniel H. Deck,² and Henry F. Chambers¹

- 2734 hospitalizations
- 5.6 per 10,000 pt. days if received ceftriaxone
- 1.6 per 10,000 pt. days if ceftriaxone/doxycycline
- 8.11 per 10,000 pt days if ceftriaxone without doxycycline



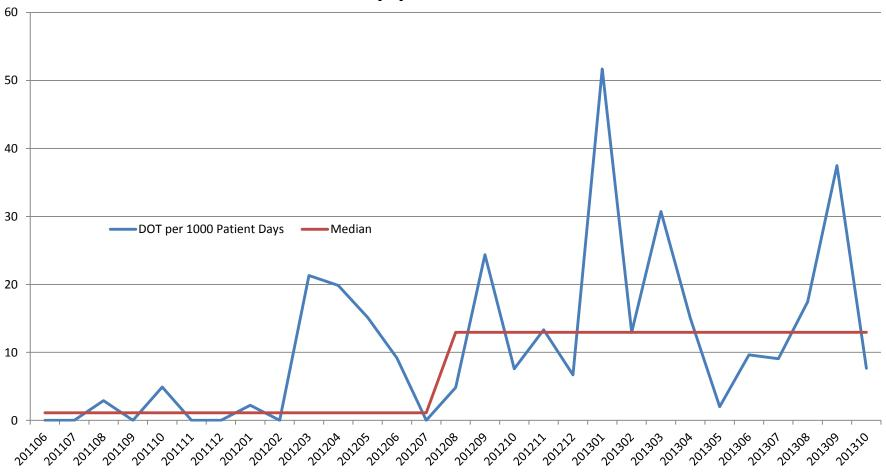
LH ASP: CAP Experience

OG5 & OC7 Moxifloxacin



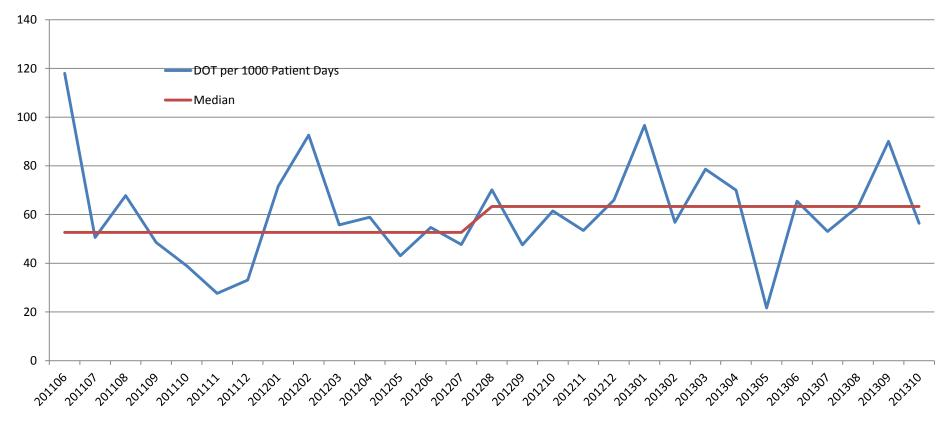
LH ASP: CAP Experience

O5G & OC7 Doxycycline



LH ASP: CAP Experience

Ceftriaxone OG5 & OC7



Lesson 3: Duration: Use Evidence not "experience"

How to Figure Out the Length of an Antibiotic

Paul E. Sax, MD

Editor-in-Chief NEJM JOURNAL WATCH HIV/AIDS CLINICAL CARE



- Choose a multiple of 5 (fingers of the hand) or 7 (days of the week).
- Is it an outpatient problem that is relatively mild? If so, choose something less than 10 days. After application of our multiples rule, this should be 5 or 7 days.
- Is it really mild, so much so that antibiotics probably aren't needed at all but clinician or patient are insistent? Break the 5/7 rule and go with 3 days. Ditto uncomplicated cystitis in young women.

How to Figure Out the Length of an Antibiotic

- Is it a serious problem that occurs in the hospital or could end up leading to hospitalization? With the exception of community-acquired pneumonia (5 or 7 days), 10 days is the minimum.
- Patient not doing better at the end of some course of therapy? Extend treatment, again using a multiple of 5 or 7 days.
- Does the infection involve a bone or a heart valve? Four weeks (28 days) at least, often 6 weeks (42 days). Note that 5 weeks (35 days) is not an option — here the 5's and 7's cancel each other out, and chaos ensues.
- The following lengths of therapy are inherently weird, and should generally be avoided: 2, 4, 6, 8, 9, 11, 12, 13 days.

Evidence-based Durations

- CAP: <7 days (usually 5)
- VAP: 8 days
- Cellulitis: 7 days
- UTI: 3 days
- UTI in men: <7days
- Pyelonephritis: 7 days
- Even with bacteremia? 7 days

Evidence-based Durations



Institute for Safe Medication Practices Canada

A Key Partner in the Canadian Medication Incident Reporting and Prevention System (CMIRPS)

Evidence-Based Summaries for Short-Course Antimicrobial Therapy

- Acute Exacerbation of Chronic Obstructive Pulmonary Disease (AECOPD)
- Community-Acquired Pneumonia
- Surgical Prophylaxis
- Uncomplicated Urinary Tract Infection
- Ventilator-Associated Pneumonia

Duration of antibiotic treatment for acute pyelonephritis and septic urinary tract infection— 7 days or less versus longer treatment: systematic review and meta-analysis of randomized controlled trials

Noa Eliakim-Raz^{1,2*}, Dafna Yahav^{2,3}, Mical Paul^{2,3} and Leonard Leibovici^{1,2}

Study or subgroup	Short Events	t Total	Long Events	Total	Weight	RR M-H, Random, 95% CI	RR M-H, Random, 95% CI
Peterson 2008	23	265	31	241	38.9%	0.67 [0.41-1.12]	
Sandberg 2012	2	73	3	83	10.3%	0.76 [0.13-4.41]	
Talan 2000	4	113	19	111	21.5%	0.21 [0.07-0.59]	
de Gier 1995	7	18	5	16	24.5%	1.24 [0.49-3.15]	
Klausner 2007	1	80	1	76	4.8%	0.95 [0.06-14.92]	
Total (95% CI)		549		527	100.0%	0.63 [0.33-1.18]	•
Total events	37		59				
Heterogeneity: $\tau^2 = 0.1$	20; χ ² =6.83	, df=4 (P≈0.15);	I ² =41%	2	0.001	0.1 1 10 1000
Test for overall effect	: Z=1.45 (P	=0.15)					urs short Tx Favours long Tx

Figure 2. Clinical failure at EOT in patients treated for pyelonephritis, comparing short versus long treatment. EOT was defined as a lack of resolution of fever or signs and symptoms of UTI, or antibiotic modification at the end of the long-treatment arm. Clinical failure was significantly lower in the short-treatment arm. Studies are identified by the name of the first author and year of publication. FE meta-analysis was used for estimation of combined RR (95% CI). The diamond indicates the overall summary estimate for the analysis. Tx, treatment; M-H, Mantel-Haenszel.

J Antimicrob Chemother 2013; **68**: 2183–2191 doi:10.1093/jac/dkt177 Advance Access publication 21 May 2013

LESS IS MORE Urinary Tract Infection in Male Veterans

Treatment Patterns and Outcomes

Dimitri M. Drekonja, MD, MS; Thomas S. Rector, PhD; Andrea Cutting, MA; James R. Johnson, MD

Conclusion: Longer-duration treatment (>7 days) for male UTI in the outpatient setting was associated with no reduction in early or late recurrence.

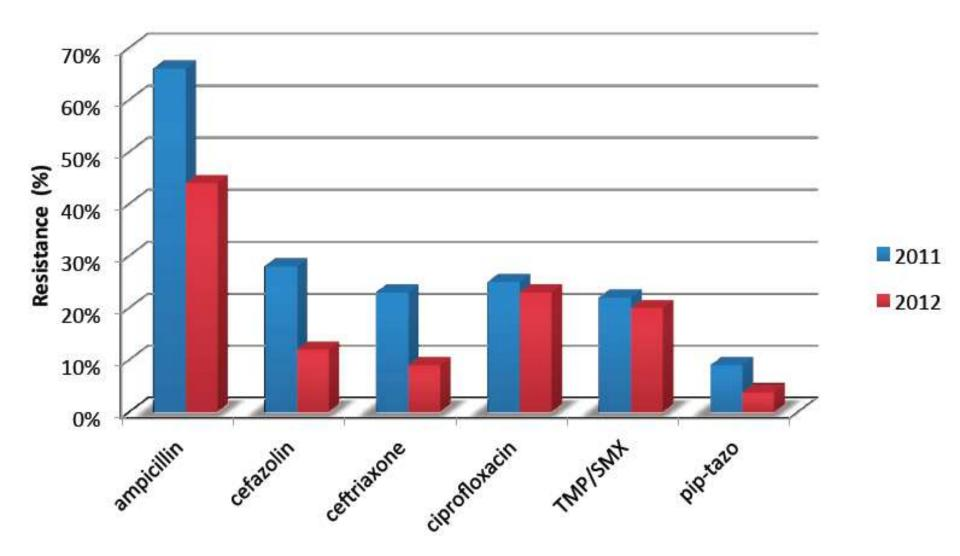
Future Directions

- Target antibiotic use in the community — EDs; WICs; PCP office
- Target antibiotic use in LTCFs
- Beyond antibiotics
 - Prudent PPI use etc.

Questions?



E. coli Antibiotic Resistance 2011 to 2012



Pseudomonas Antibiotic Resistance 2011 vs 2012

